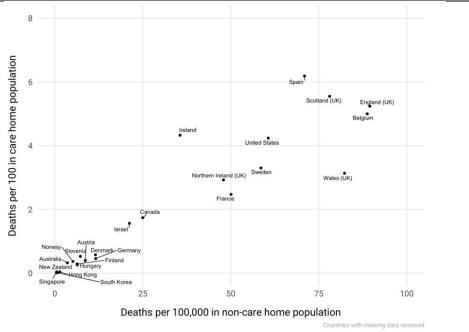
Figure 1: Comparison of COVID-19 related deaths per 100 care home population with COVID-19 related deaths per 100,000 community-based (non-care home) population

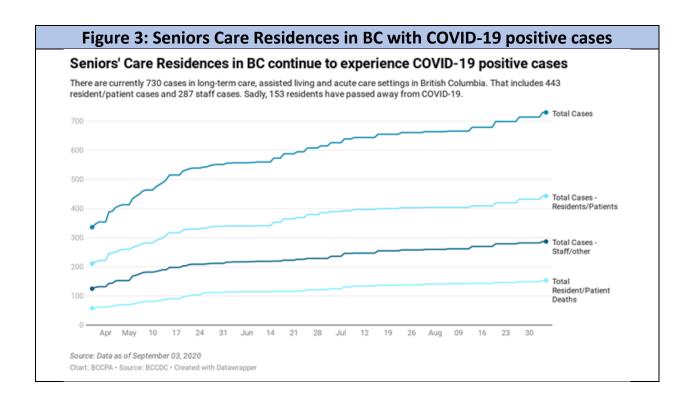


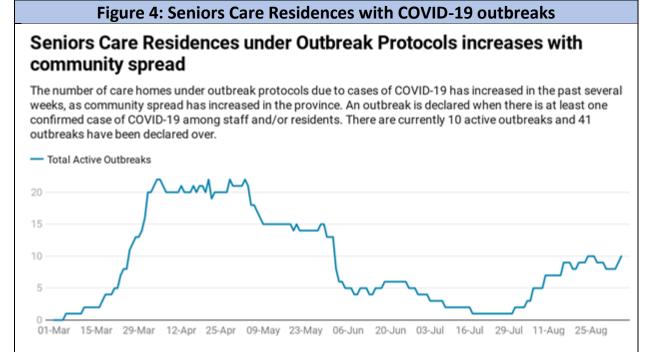
Source: Comas-Herrera A, Zalakaín J, Lemmon E, Henderson D, Litwin C, Hsu AT, Schmidt AE, Arling G and Fernández J-L (2020) Mortality associated with COVID-19 in care homes: international evidence. Article in LTCcovid.org, International Long-Term Care Policy Network, CPEC-LSE, 14 October. Accessed at: https://ltccovid.org/wp-content/uploads/2020/10/Mortality-associated-with-COVID-among-people-living-in-care-homes-14-October-2020-4.pdf

Figure 2: COVID-19 deaths by province or territory attributed to long-term care homes (as of August 21, 2020)

Province or territory	Total COVID-19 deaths	Total COVID-19 deaths linked to LTC (% of deaths)
ВС	200	145 (73%)
AB	228	153 (67%)
SK	22	2 (1%)
MB	12	1 (1%)
ON	2796	2026 (72%)
QC	5733	4819 (84%)
NL	3	0 (0%)
NB	2	2 (100%)
NS	64	57 (89%)
PEI	0	0 (0%)
YT	0	0 (0%)
NT	0	0 (0%)
NU	0	0 (0%)
Total	9060	7205 (80%)

Source: Public Health Agency of Canada. From risk to resilience: An equity approach to COVID-19. October 2020. Accessed at: https://www.canada.ca/en/public-health/corporate/publications/chief-public-health-officer-reports-state-public-health-canada/from-risk-resilience-equity-approach-covid-19.html#t2





Data as of September 3, 2020.

Chart: BCCPA · Source: Government of BC · Created with Datawrapper