BC Care Providers Association (BCCPA)

Seniors Safety and Quality Improvement Program (SSQIP) Application Walkthrough

A Step-by-Step Guide



Last updated: January 12, 2018



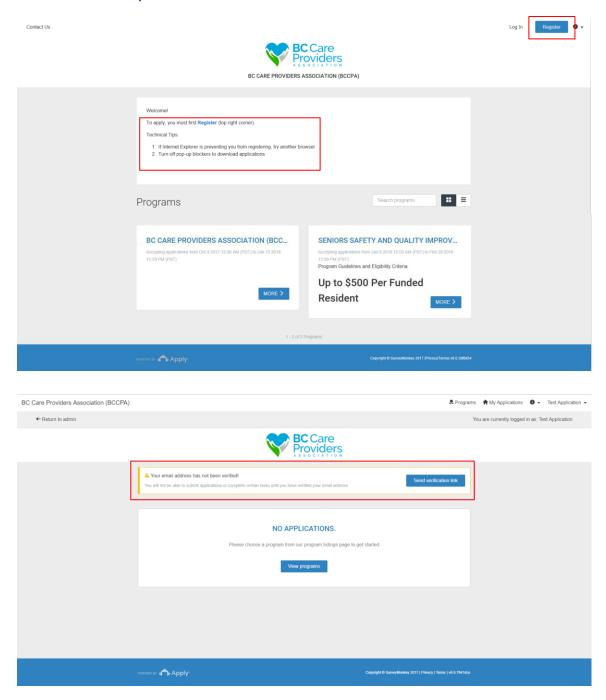
Seniors Safety and Quality Improvement Program (SSQIP)

Application Walkthrough

Contents

Create	e & Verify a New Account	
Edit A	ccount Information & Settings	4
	Your Application	_
Check	Your Eligibility	E
Pag	e 1	7
	e 2	7
Pag	e 3	٤
Updat	e Eligibility	c
	to SSQIP	C
a.	Application Form	2
b.	Funding Budget Calculator1	4
c.	Upload Intended Outcomes & Metrics (optional)	E
d.	Upload Supporting Documents (optional)	E
e.	Experience Rating	7
f.	Review & Submit Your Application	٤
View	Application Status	1
Conta	ct Us	_

Create & Verify a New Account



Apply to SSQIP at https://bccare.smapply.io/


1. Before applying to the Senior Safety and Quality Improvement Program (SSQIP), all applicants must register and create a new account.

Technical Tips:

- 1. If Internet Explorer is preventing you from registering, try another browser.
- 2. **Turn off pop-up blockers** to download applications.

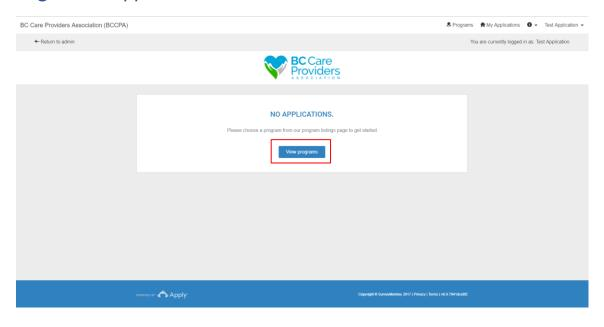
2. After creating a new account, log in and verify the email address.

Edit Account Information & Settings

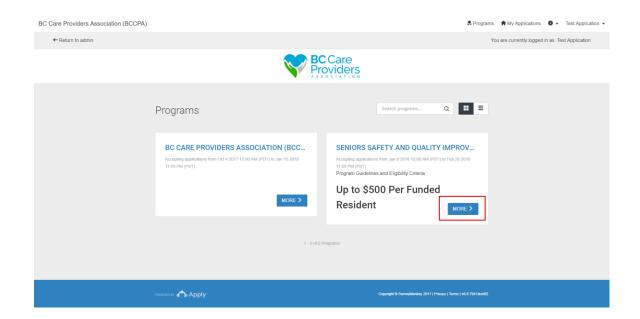


- 1. Click on your name at the top right-hand corner and select "My Account" from the drop-down list to update the following:
 - a. My Profile
 - b. Notifications
 - c. Eligibility

Begin Your Application

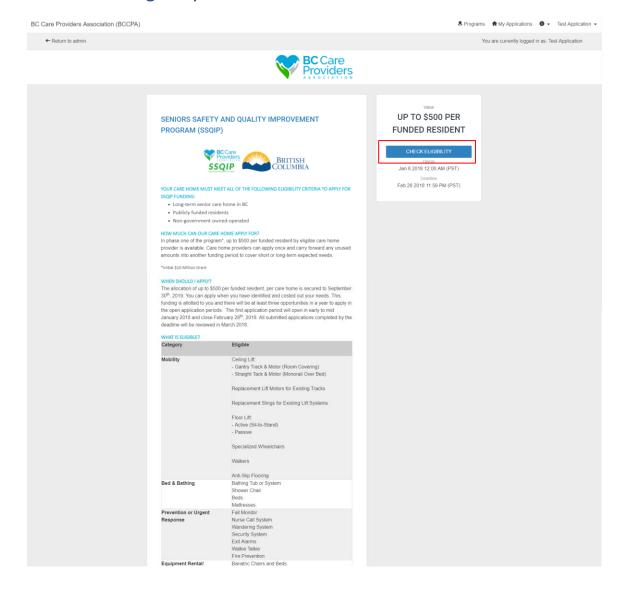


1. Click "View programs" to view the BCCPA programs.



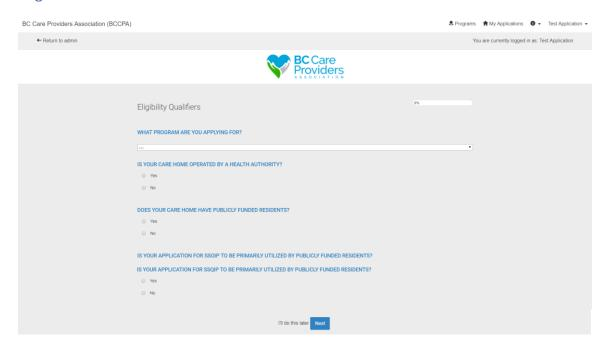
2. Click "More" to view more information regarding the SSQIP application.

Check Your Eligibility



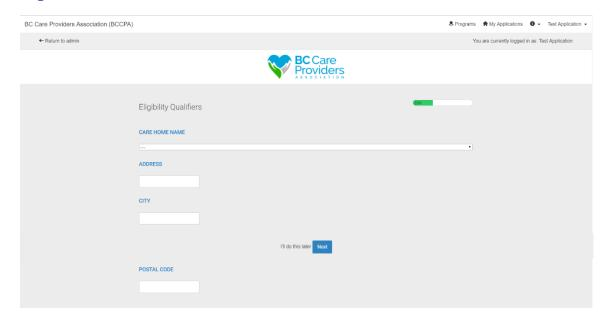
- 1. Read the SSQIP description and ensure that the residential care home is eligible for funding.
- 2. Click "Check Eligibility" to complete the Eligibility Qualifiers.

Page 1



- Select the "Seniors Safety and Quality Improvement Program (SSQIP)" from the dropdown list.
- 4. Answer the remaining questions.
 - a. If the care home is **eligible*** for SSQIP funding proceed to the next step.
 - If the care home is **not eligible** for SSQIP funding, you will not be able to proceed to the next step and apply for SSQIP funding.
- * Read the **SSQIP** description to check eligibility.

Page 2



- 5. Select the **care home name** from the drop-down list.
 - a. If the care home name is not listed, scroll to the bottom of the list and select "Other".
- 6. Key in the care home information.

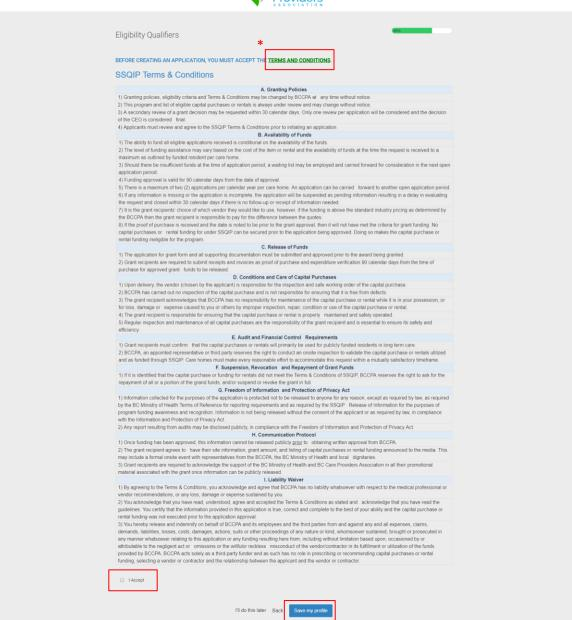
← Return to admin

BC Care Providers Association (BCCPA)

♣ Programs My Applications Test Application Test Application

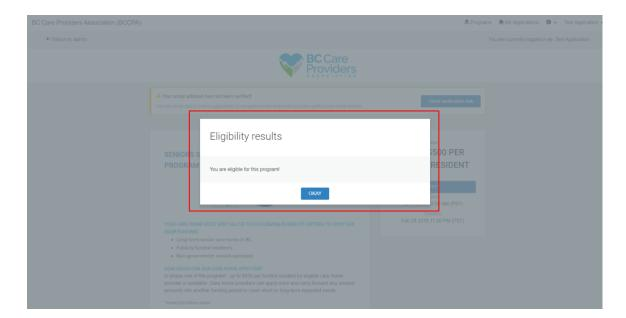
You are currently logged in as: Test Application





- 7. Read the **SSQIP Terms & Conditions***.
- *A PDF version of the SSQIP Terms & Conditions can be downloaded.

- 8. Click "I Accept" if you agree to the SSQIP Terms & Conditions before completing the SSQIP Eligibility Qualifiers.
- 9. Click "Save my profile" to complete the Eligibility Qualifiers.

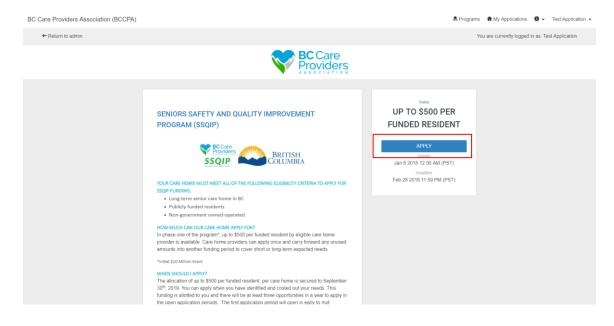


10. Congratulations! You are eligible for SSQIP funding.

Update Eligibility

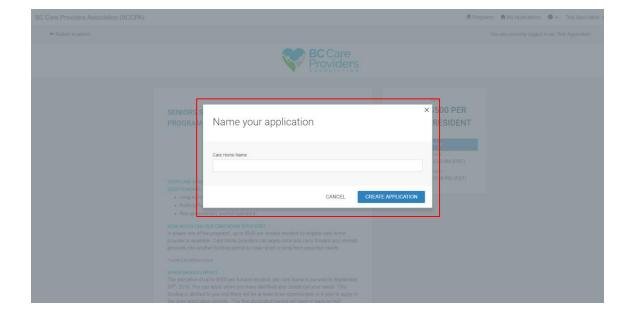
11. To update your eligibility after it has been submitted, follow step 1 from Edit Account Information & Settings on page 4.

Apply to SSQIP



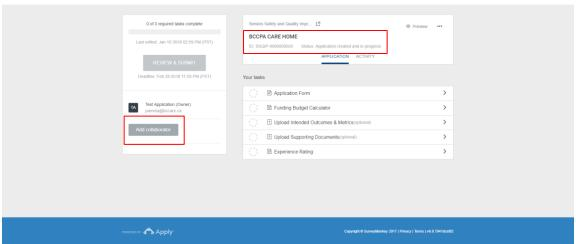
1. Click "Apply" from the SSQIP home page to apply to the SSQIP funding.

Note: You can only apply for SSQIP funding after the "Eligibility Qualifiers" are met and submitted.



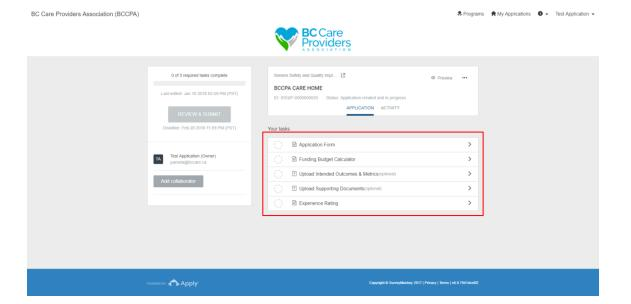
2. Enter the **name of the care home** to name the application.





Under your application name, you will see your application ID number and the application status.

3. Add a collaborator to have another individual view, or view and edit the application (optional).



- 4. Complete the following tasks:
 - a. Application Form
 - b. Funding Budget Calculator
 - c. Upload Intended Outcomes & Metrics (optional)
 - d. Upload Supporting Documents (optional)
 - e. Experience Rating
 - Review and Submit your application

a. Application Form

BC Care Providers Association (BCCPA)





	() m A	pplication Form					
555775465710115	SSQIPA	SSQIP Application Form					
ID: SSQIP-000000020 Status: Appl created and in progress	FIRST NAM	IE	L	AST NAME			
Application Form	>						
○ B Funding Budget Calcula	tor ROLE AT CA	ARE HOME					
Upload Intended Outcor (optional)	1						
Upload Supporting Doct	PRIMARY C	CONTACT NO.	Е	XT.			
○ ☐ Experience Rating	Format as ##	## - ### - ####	(6	optional)			
0 of 3 required tasks comple	te						
Last edited: Jan 10 2018 02:59 Pi	N (521)	E CONTACT NO.		XT.			
REVIEW & SUBMIT	Format as ##	## - ### - #### (optional) (6	optional)			
Deadline: Feb 28 2018 11:59 PM							
	EMAIL			ECONDARY EMAIL			
			(6	optional)			
	WILLIAM OD	GANIZATION ARE YOU		050			
	(can select m		A WEMBER	OFF			
	☐ BC Car	BC Care Providers Association (BCCPA)					
	□ Denomi	Denominational Health Association (DHA)					
	Other	Other					
	SELECT TH	SELECT THE REGIONAL HEALTH AUTHORITY IN WHICH YOU OPERATE					
	(can select m	(can select multiple)					
		Fraser Health					
		interior Health island Health					
		issand realin					
		□ Vancouver Coastal Health					
		IS YOUR CARE HOME:					
		Not-for-Profit					
		© For Profit					
		NUMBER OF BEDS If there are no private pay beds enter "0"					
				eds Occupied	# Total Beds		
	Publicly Fund	led					
	Private Pay						
		SAVE & CONTIN	NUE EDITING	MARK AS COMPL	ETE		
POWERED BY ADDIV				opyright © SurveyMonkey 2017	Privacy Terms v6.0.7941dce8		

The side bar shows complete and incomplete tasks.

1. Complete the **contact information**.

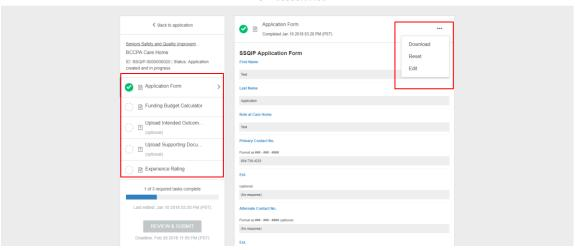
2. Complete the residential care home information.

3. "Save & Continue Editing" to finish later or "Mark as Complete" to finish the task.

BC Care Providers Association (BCCPA)





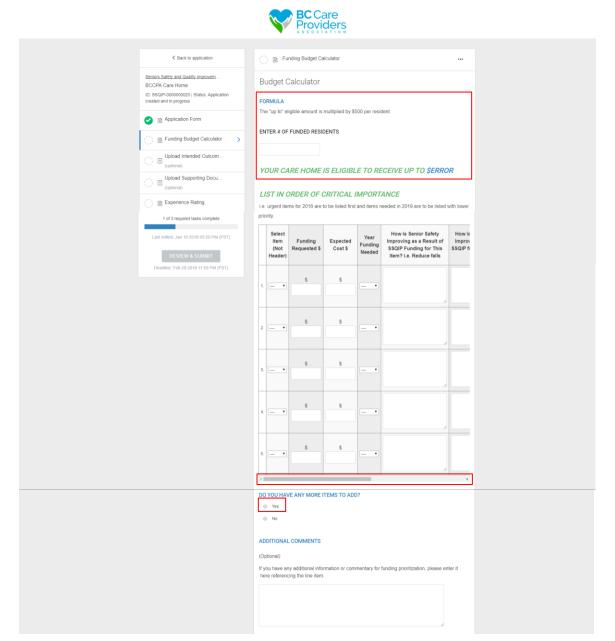


- 4. After the Application Form has been marked as complete please review the Application Form.
- 5. Select "..." to download, reset or edit the Application Form task
- 6. Select the next task on the left-hand side to continue.

b. Funding Budget Calculator

BC Care Providers Association (BCCPA)



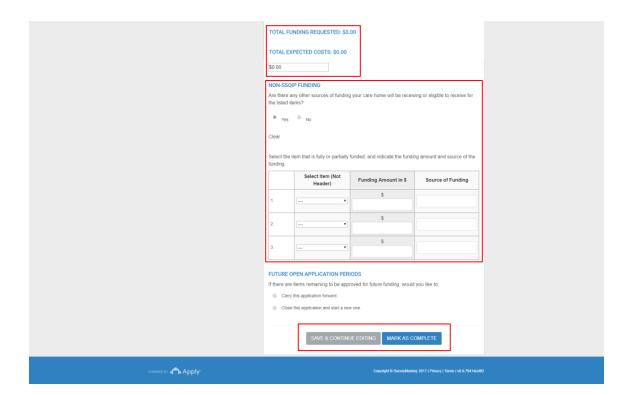


- 1. Enter in the number of **funded residents**
 - a. A dollar value will generate in "your care home is eligible to receive up to \$___"
- 2. Complete the next table and list the items in order of critical importance*

*All requested items must be entered as a quantity of 1 according to urgency, i.e. urgent items are to be listed first and items needed in 2019 are to be listed with lower priority.

Note: Use the scroll bar at the bottom of the table to complete the remaining columns or you will receive an error message when you click "Mark as Complete".

- 3. Click "yes" if you have more items to request.
 - a. If you select "yes", a second table with 10 more rows populates.
- 4. Enter any additional comments (optional)*.
- *The more information regarding the priority will be helpful in approving the items requested.



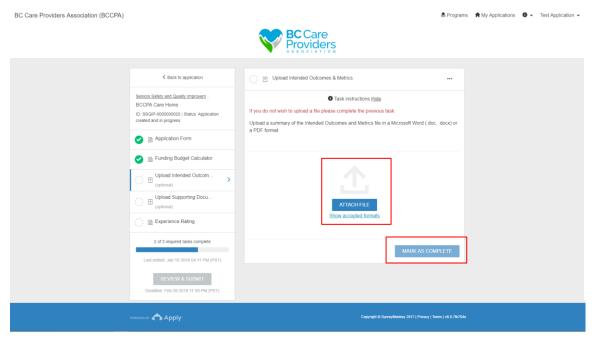
5. Total amount of funds

- a. The "total funding requested" is the dollar amount of funding you are requesting for all the listed items above.
- b. The "total expected cost" is the dollar amount for all items listed above.

6. Non-SSQIP Funding

- a. If you select "yes", a table populates to identify the other sources of funding outside of SSQIP, i.e. Health Authority.
- 7. Select one of the options under "Future open application periods".
- 8. "Save & Continue Editing" to finish later or "Mark as Complete" to finish the task.
- 9. See steps 5 6 in part a. Application Form (on page 13) to review and edit the Funding Budget Calculator task after it is complete.

c. Upload Intended Outcomes & Metrics (optional)

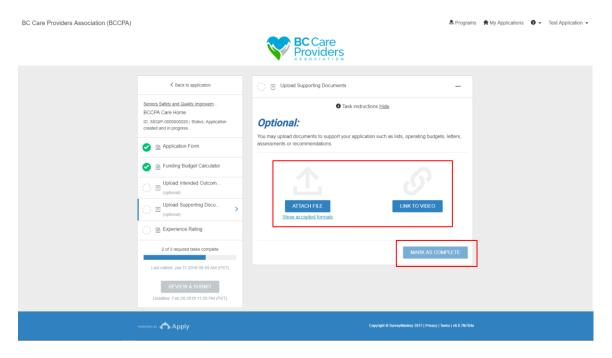


 Upload any additional intended outcomes or metrics for the requested items in the Funding Budget Calculator task*.

*This section is helpful to support your application if you did not complete the comments in the budget calculator.

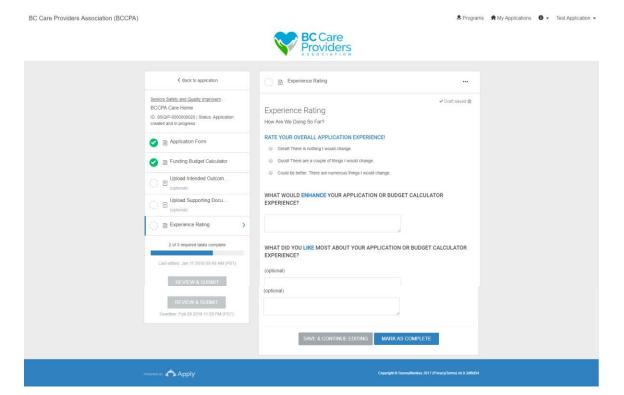
- 2. After uploading a file, click "Mark as Complete".
- See steps 5 6 in part a. Application Form (on page 13) to review and edit the Upload Intended Outcome & Metrics task after it is complete.

d. Upload Supporting Documents (optional)



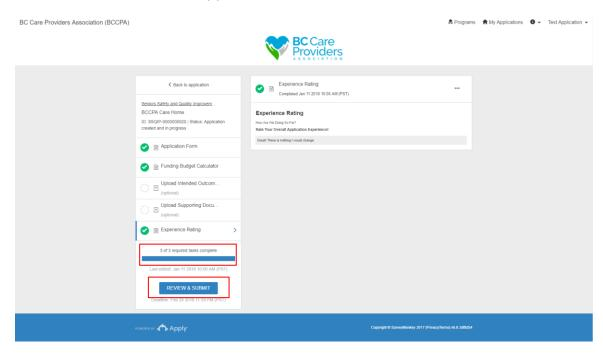
- 1. **Upload** any additional supporting documents or attach a video link*.
- *This may include lists, operating budgets, letters, assessments, recommendations, or videos to demonstrate a specific need, such as security.
- 2. After uploading a file "Mark as Complete".
- See steps 5 6 in part a. Application Form (on page 13) to review and edit the Upload Intended Outcome & Metrics task after it is complete.

e. Experience Rating

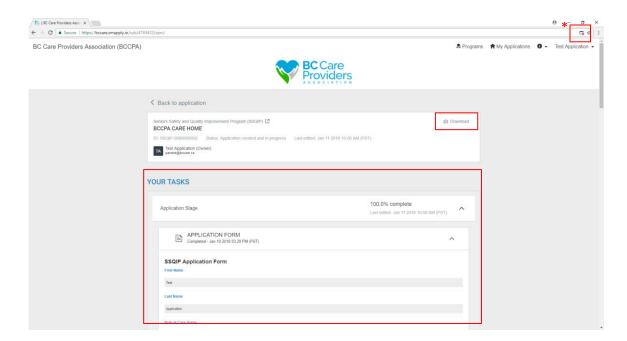


- 1. Please rate your overall experience and provide us with some feedback.
- 2. See steps 5 6 in part a. Application Form (on page 13) to review and edit the Experience Rating task after it is complete.

f. Review & Submit Your Application



1. Select "Review & Submit" after 3 of 3 required tasks are complete.



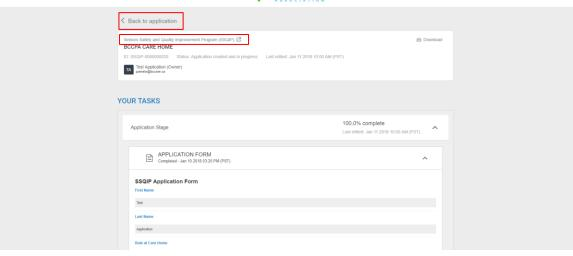
2. Review your application in the preview under "Your Tasks" or download* your application

*Technical Tip: Turn off pop-up blockers to download your applications.

BC Care Providers Association (BCCPA)

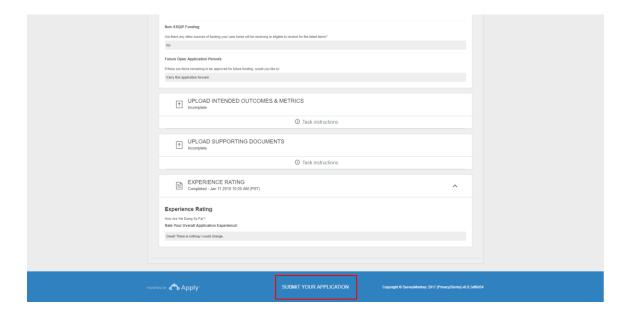






- 3. Click "Back to application" to edit your application.
- 4. Click "Seniors Safety and Quality Improvement Program (SSQIP)" to return to the SSQIP homepage.

Note: If you return to the SSQIP homepage before submitting your application, the application will save as a draft.



5. To submit your application, scroll to the bottom of the page and click "submit your application".

Note: After you submit your application you cannot edit it.

BC Care Providers Association (BCCPA)


♣ Programs My Applications Test Application





- 6. After submitting your application:
 - a. Click "Go to My Application" to view your submitted application.
 - b. Or click "View more Programs" to view other programs offered by BCCPA.

View Application Status



1. Click "My Applications" to view your application status.

Contact Us

If you need to contact us about your SSQIP application, please email BCCPA.

Program Coordinator: pamela@bccare.ca